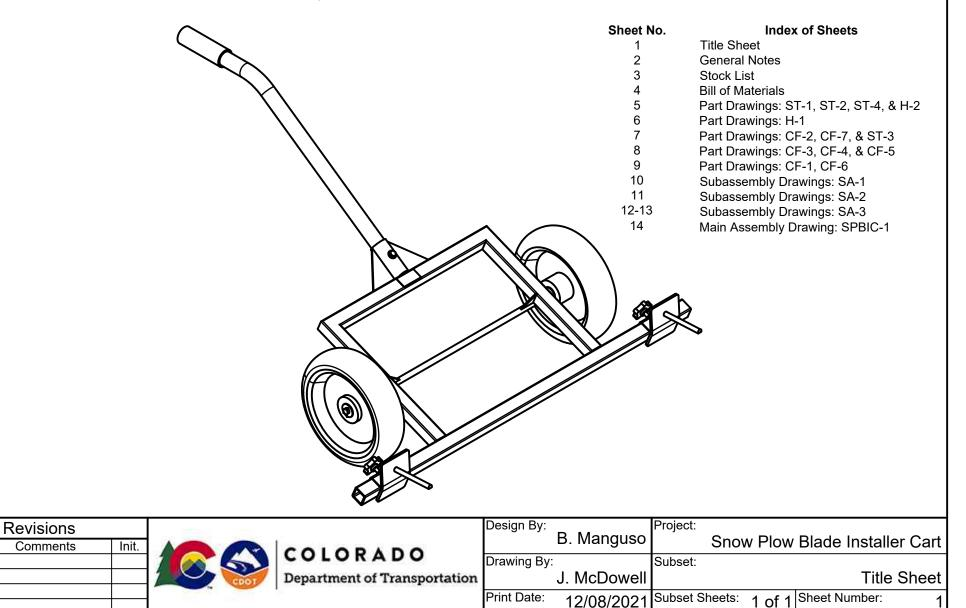
Department of Transportation State of Colorado

Project: Snow Plow Blade Installer Cart



Date:

General Notes

- 1. All dimensions are in the following units: Linear: inches Angular: degrees
- Unless specified, the tolerances are as follows: Linear: ±1/16" Diametrical: ±1/32" Angular: ±1°
- Dimensions labeled as approximate (e.g. ~45°) do NOT need to be verified
- 4. The dimensions seen in Detail D on sheet two of Subassembly Drawings: SA-3 are tailored to Marastar's 13 5/16" flat-free wheel (item no. 46G089). If a different 13 5/16" flat-free wheel is selected, the Fabricator shall adjust the dimensions in Detail D to accomodate the selected wheel.

- 5. The edges of all cuts and drilled holes shall be deburred
- 6. Unless specified, the legs of all fillet welds measure 1/4" long
- Unless specified, the exterior surfaces of SA-1, SA-2, and SA-3 shall be cleaned, primed, and painted after assembling each subassembly
- 8. For uncommon stock, a suggested manufacturer and/or supplier is provided. The manfaturer's drawings for these items can be found appended to the end of this set of plans

	Revisions			Design By:		Project:	a 5.		
Date:	Comments	Init.	COLORADO		B. Manguso		Snow Plow	Blade Installe	r Cart
			COLORADO	Drawing By	:	Subset:			
			Department of Transportation		J. McDowell			General	Notes
				Print Date:	12/08/2021	Subset Sh	^{eets:} 1 of 1	Sheet Number:	2

Stock List Notes

- 1. The thread length of the 1/2"-13 partially threaded bolt should be kept as short as possible, to a minimum length of 1/2"
- 2. For reference, the cross sectional dimensions of 1 1/2" schedule 10 mild steel pipe are as follows: OD: 1.900"

ID: 1.682" Wall Thickness: 0.109"

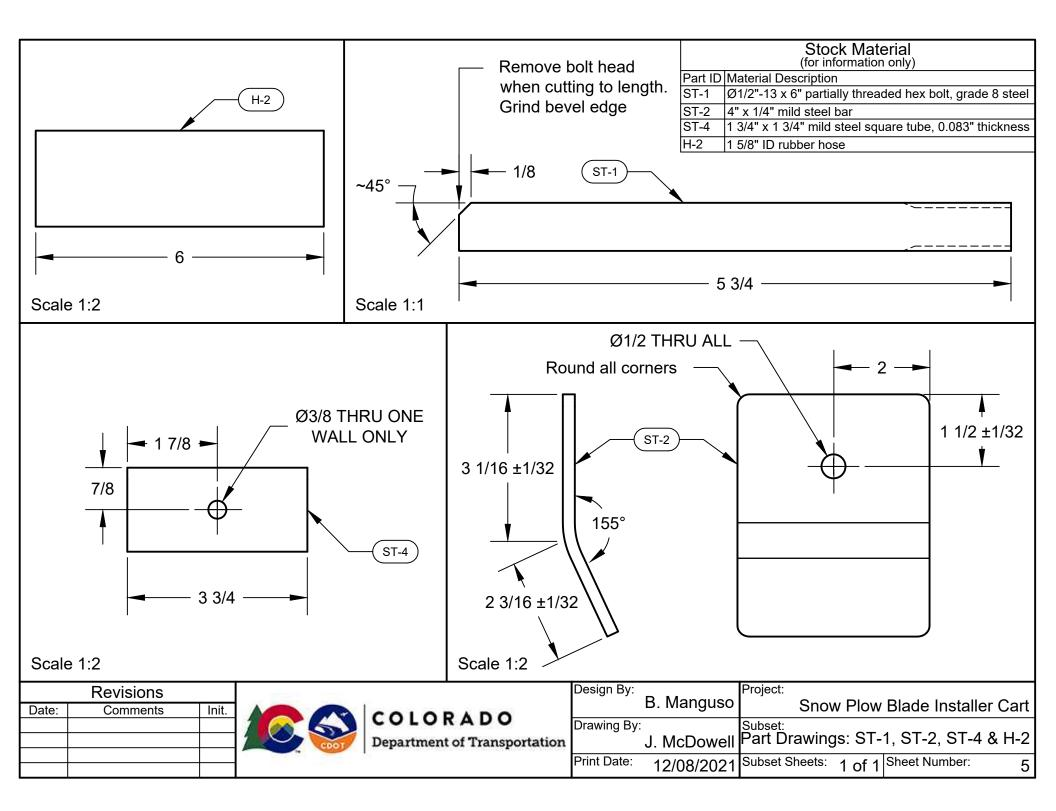
3. The warning label shall contain a message that warns users to exercise caution when loading and unloading plow blades on to and off of the cart, e.g. "CAUTION, Use care when mounting or dismounting"

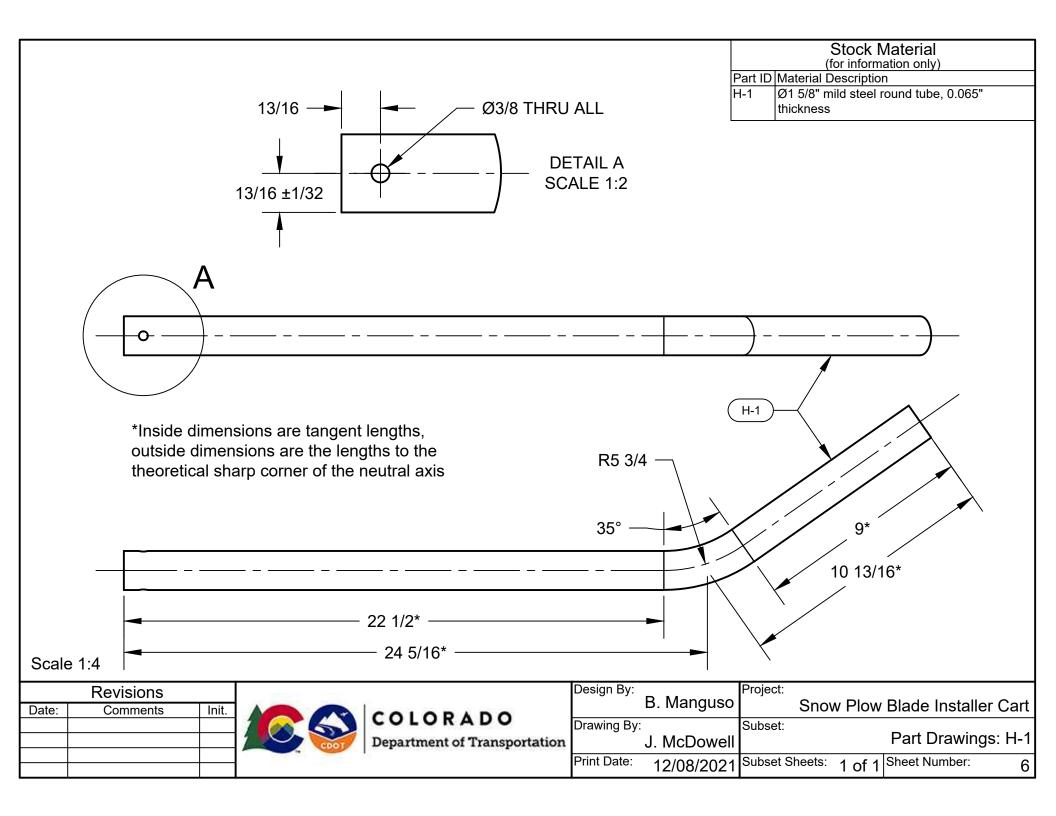
			Stoc	k List			
Stock Description	Qty	Units	Part ID	lf n/a	a, Used as Material for:	Suggested	
				Part ID Part Description		Manufacturer/Supplie	
1/2"-13 x 6" partially threaded hex bolt, grade 8 steel ^[1]	2	each	n/a	ST-1	Tine		
4" x 1/4" mild steel bar	12	in	n/a	ST-2	Face		
1 3/4" x 1 3/4"' mild steel square tube, 0.083" thickness	8	in	n/a	ST-4	Slide		
1 5/8" ID rubber hose	6	in	n/a	H-2	Grip		
Ø1 5/8" mild steel round tube, 0.065" thickness	3	ft	n/a	H-1	Handle		
10 guage mild steel sheet	1	sq ft	n/a	CF-7	Axle brace Handle mount brace Face brace		
1 1/2" x 1 1/2" mild steel square tube, 1/8" thickness	10	ft	n/a	CF-4	Frame - forward member Frame - side member Frame - rear member		
Ø5/8" mild steel rod	3	ft	n/a	CF-1	Axle		
1 1/2" schedule 10 mild steel pipe ^[2]	6	in	n/a	CF-6	Handle mount		
3/8"-16 hex nut	2	each	S-1	n/a	n/a		
1/2"-13 hex nut	2	each	S-2	n/a	n/a		
5/8" washer	4	each	S-3	n/a	n/a		
Warning label ^[3]	1	each	S-4	n/a	n/a		
3/32" x 1" cotter pin	2	each	S-5	n/a	n/a		
13 5/16" flat-free wheel, 5/8" bore, 250lb+ load rating	2	each	S-6	n/a	n/a	Marastar/Grainger Item no. 46G089	
3/8"-16 x 2 1/2" hex bolt	1	each	S-7	n/a	n/a		
3/8" washer	2	each	S-8	n/a	n/a		
3/8"-16 nylon insert lock nut	1	each	S-9	n/a	n/a		
Knob, 3/8"-16 threaded stud, 1" stud length	2	each	S-10	n/a	n/a	McMaster-Carr Item no. 59625K79	
Self-etching primer, 12oz spray can	1	each	n/a	n/a	n/a		
Red enamel paint, 12oz spray can	1	each	n/a	n/a	n/a		

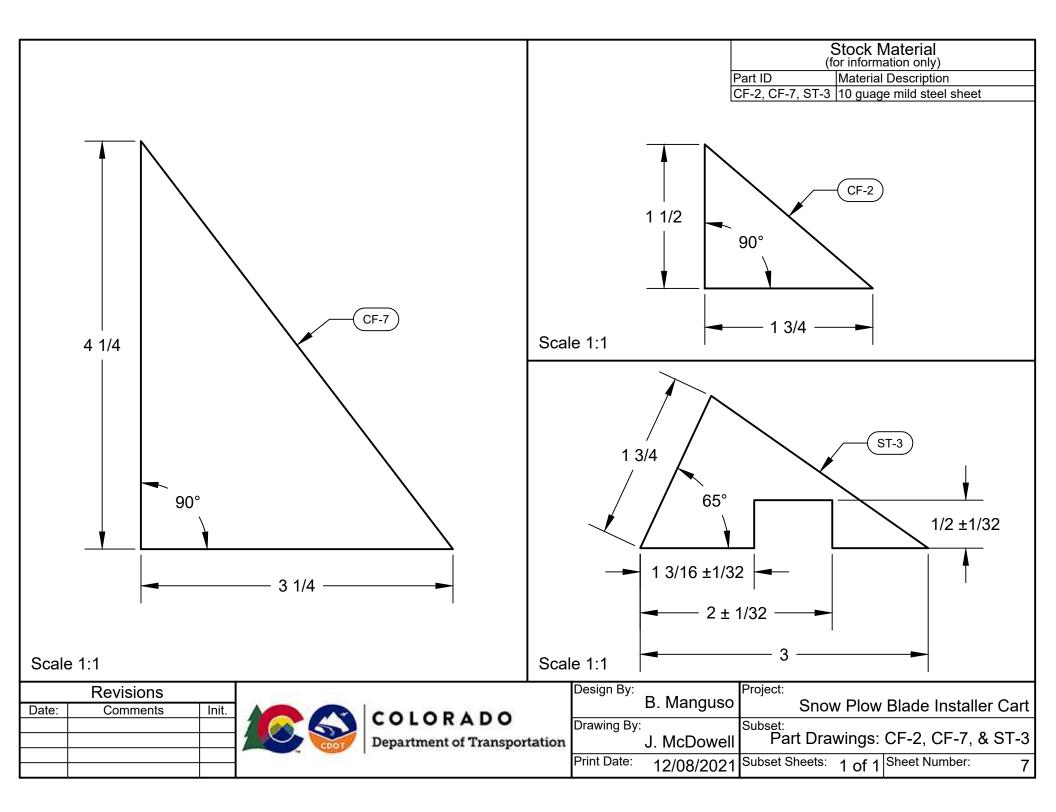
	Revisions			Design By:		Project:			0 1
Date:	Comments	Init.	COLORADO	Drawing By	B. Manguso	Subset:	snow Plow	Blade Installer	Cart
			Department of Transportation	6,	J. McDowell			Stock	k List
				Print Date:	12/08/2021	Subset She	^{ets:} 1 of 1	Sheet Number:	3

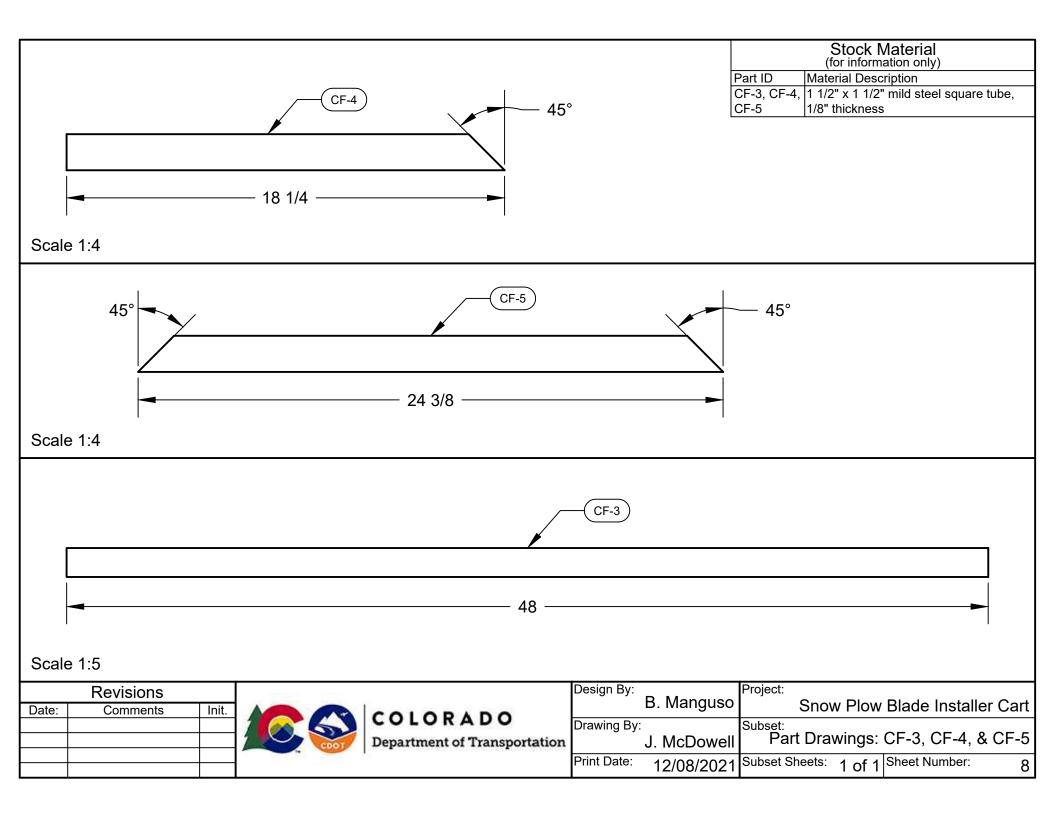
art ID		Bill of Mate		Main Acov	Total	Drawing on
			Qty	Main Assy Qty	Qty	Sheet No.
PBIC-1		Snow Plow Blade Installer Cart Main Assembly	n/a	n/a	1	14
SA-1		Sliding Tine Subassembly	n/a	2	2	10
	ST-1	Tine	1	n/a	2	5
	ST-2	Face	1	n/a	2	5
	ST-3	Face brace	1	n/a	2	7
	ST-4	Slide	1	n/a	2	5
	S-1	3/8"-16 hex nut	1	n/a	2	n/a
	S-2	1/2"-13 hex nut	1	n/a	2	n/a
SA-2		Handle Subassembly	n/a	1	1	11
	H-1	Handle	1	n/a	1	6
H-2 SA-3		Grip	1	n/a	1	5
		Cart Frame Subassembly	n/a	1	1	12-13
	CF-1	Axle	1	n/a	1	9
	CF-2	Axle brace	2	n/a	2	7
CF-3		Frame - forward member	1	n/a	1	8
	CF-4	Frame - side member	2	n/a	2	8
	CF-5	Frame - rear member	1	n/a	1	8
	CF-6	Handle mount	1	n/a	1	9
	CF-7	Handle mount brace	2	n/a	2	7
	S-3	5/8" washer	2	n/a	see S-3 below	n/a
	S-4	Warning label	1	n/a	1	n/a
S-3		5/8" washer	n/a	2	4	n/a
S-5		3/32" x 1" cotter pin	n/a	2	2	n/a
S-6		13 5/16" flat-free wheel, 5/8" bore, 250lb+ load rating	n/a	2	2	n/a
S-7		3/8"-16 x 2 1/2" hex bolt	n/a	1	1	n/a
S-8		3/8" washer	n/a	2	2	n/a
S-9		3/8"-16 nylon insert lock nut	n/a	1	1	n/a
S-10		Knob, 3/8"-16 threaded stud, 1" stud length	n/a	2	2	n/a

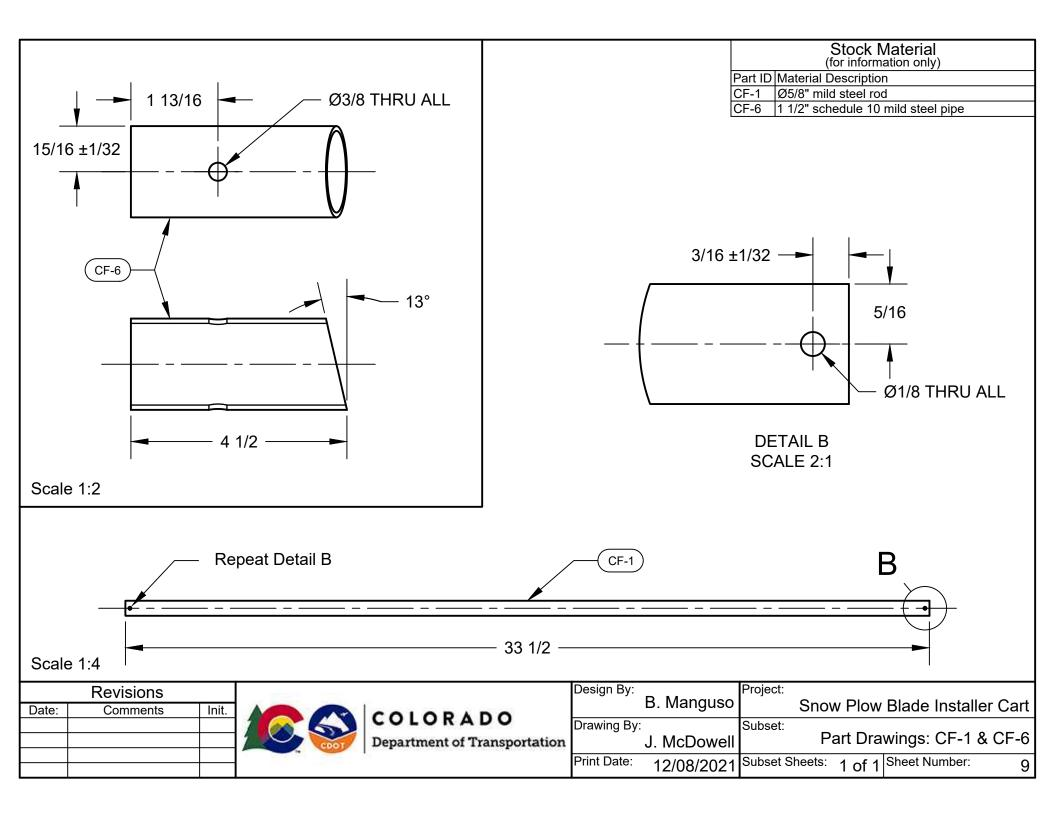
	Revisions				Design By:		Project:			
Date:	Comments	Init.		COLORADO		B. Manguso		Snow Plow	Blade Installer	r Cart
				COLORADO	Drawing By	:	Subset:			
				Department of Transportation		J. McDowell			Bill of Mate	
			and a second	3	Print Date:	12/08/2021	Subset Sh	^{leets:} 1 of 1	Sheet Number:	4

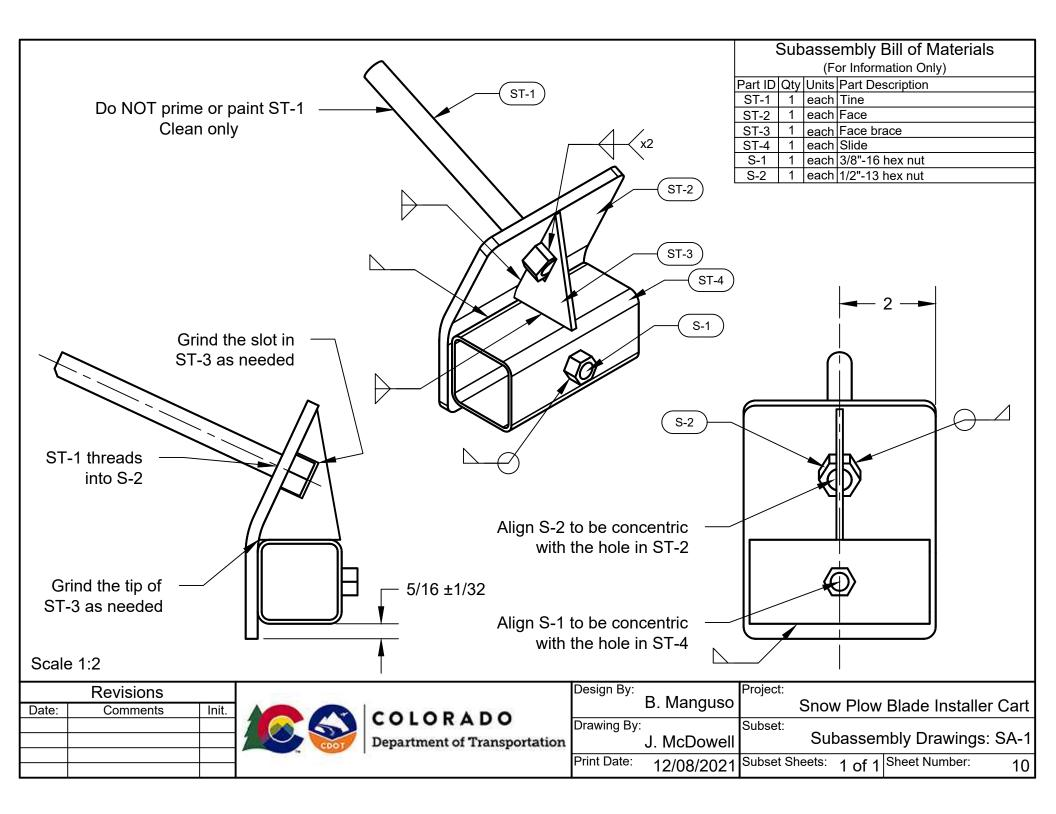






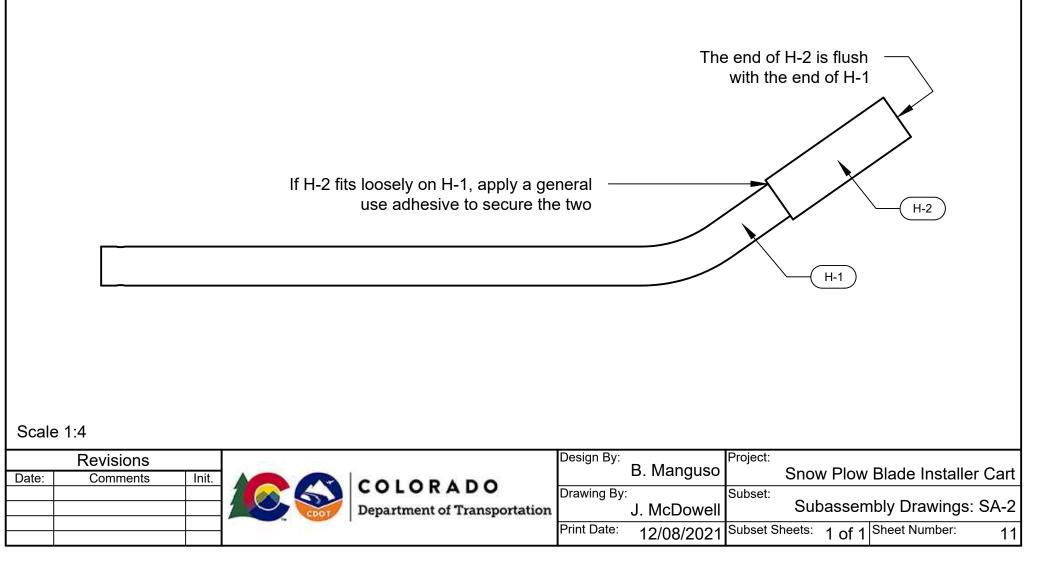


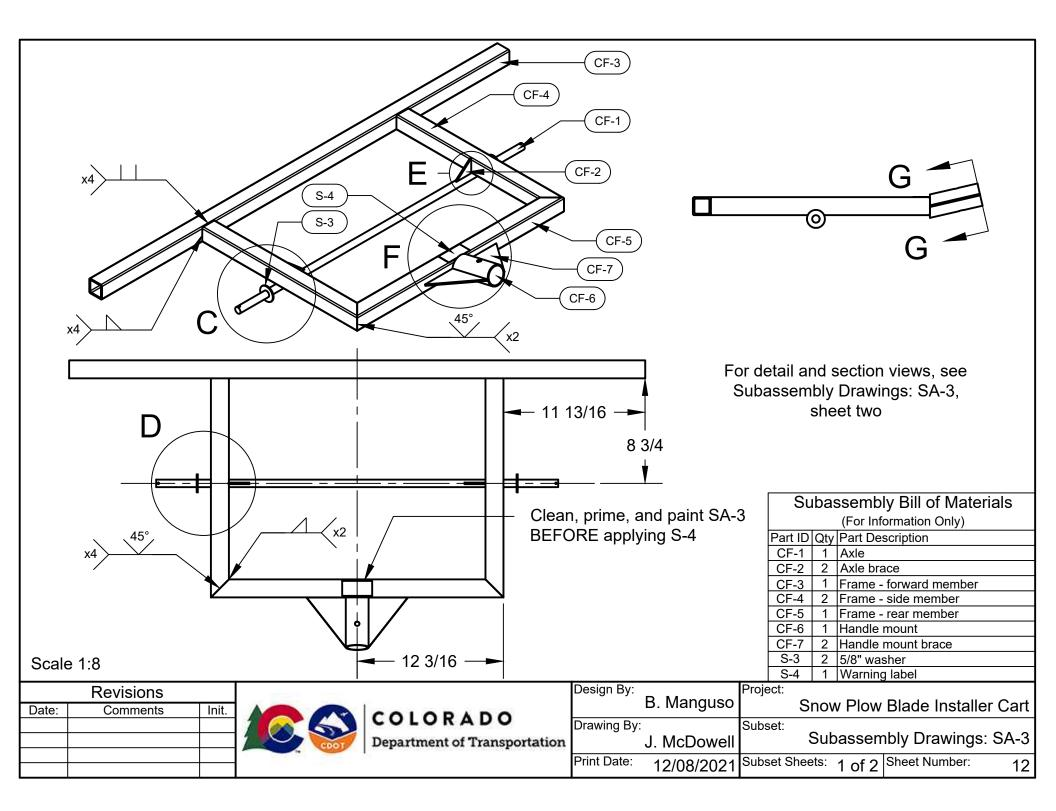


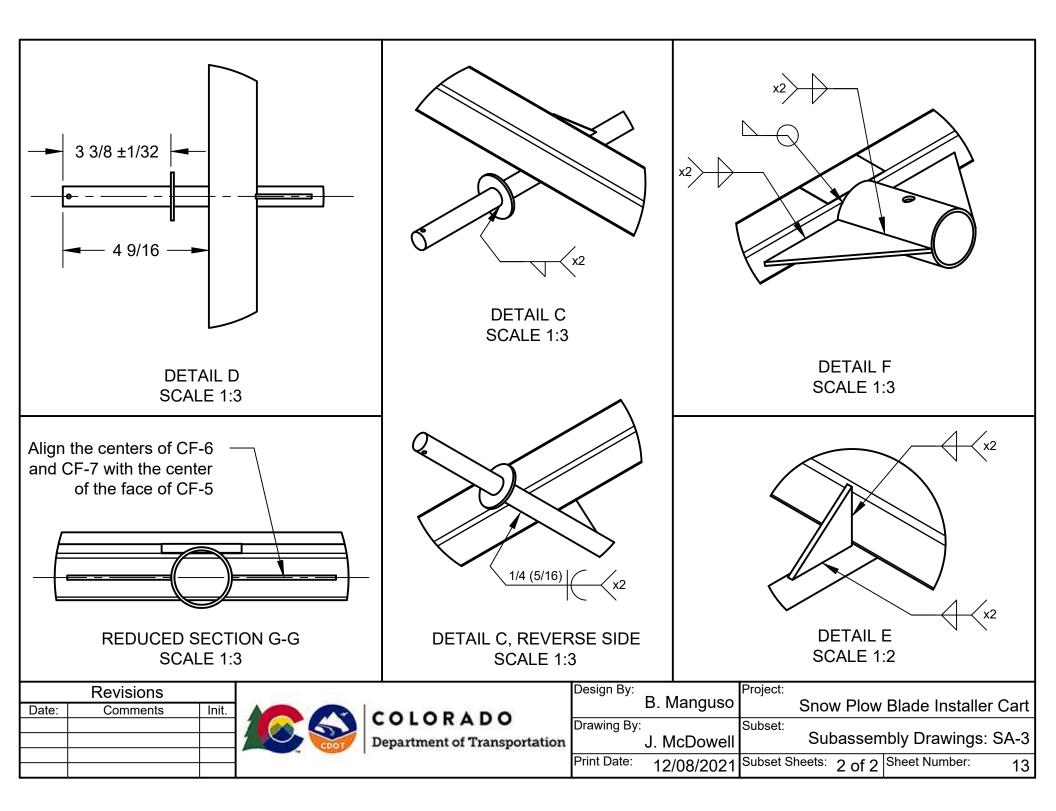


Subassembly Bill of Materials					
(For Information Only)					
Part ID	Qty	Part Description			
H-1	1	Handle			
H-2	1	Grip			

Clean, prime, and paint H-1 BEFORE assembling





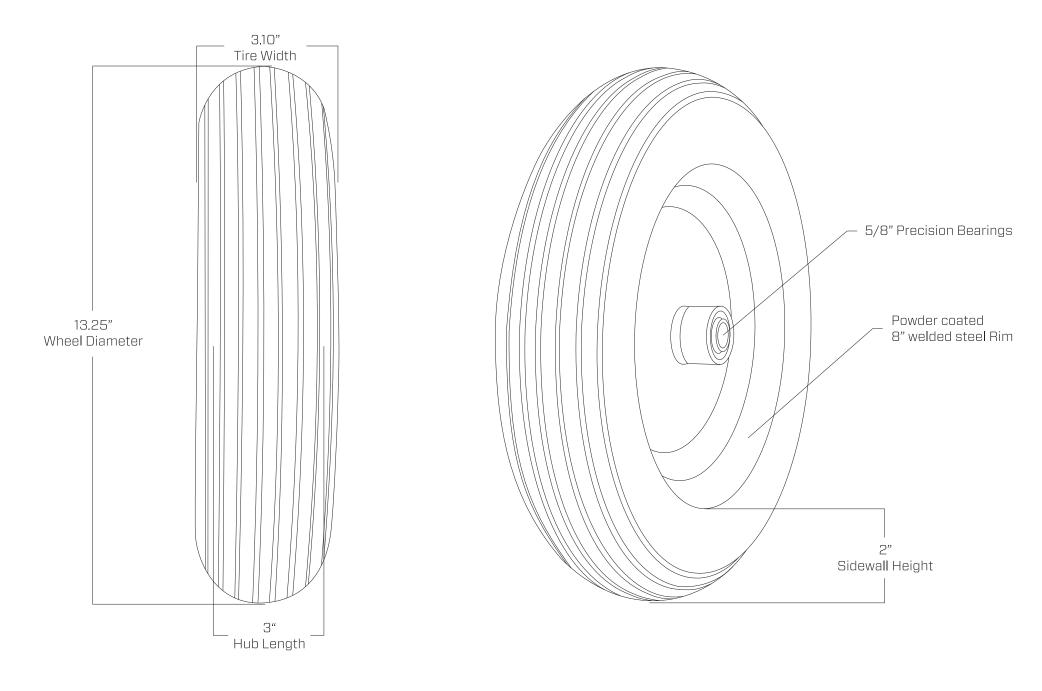


SA-2 S-8 S-9 DETAIL H, ROT SCALE 1:3	S-8 SA-3 ATED	Main Assembly Bill of Materials (For Information Only) Part ID Qty Part Description SA-1 2 Sliding Tine Subassembly SA-2 1 Handle Subassembly SA-3 1 Cart Frame Subassembly S-3 2 5/8" washer S-5 2 3/32" x 1" cotter pin S-6 2 13 S-7 1 3/8"-16 flat-free wheel, 5/8" bore, 250lb+ load rating S-7 1 3/8"-16 x 2 1/2" hex bolt S-8 2 3/8" washer S-9 1 3/8"-16 nylon insert lock nut S-10 2 Knob, 3/8"-16 threaded stud, 1" stud length
H S-6	S-5 S-3 S-6 S-6 S-10	
Scale 1:10 Revisions Date: Comments Init. Date: Comments Init. Date: Contorration Date: Contorration Date: Contorration Date: Contorration Date: Date: Contorration Date: Contorration Department of Transportation		Snow Plow Blade Installer Cart

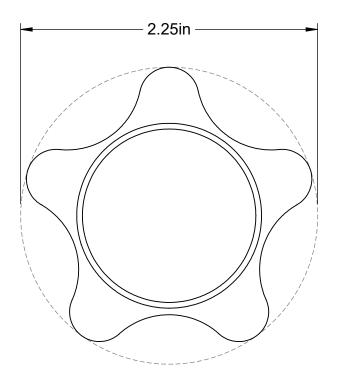
Grainger Item number: 46G089 Marathon part number: 00081

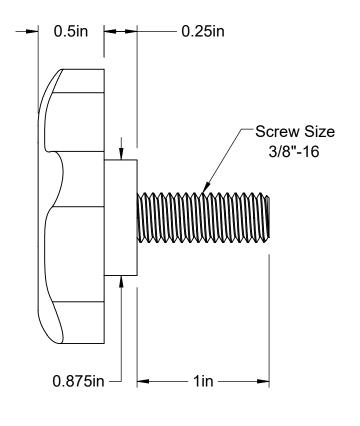
Description: Flat Free PU Wheel, 3.50/2.50-8, 350 lb.











McMASTER-CARR®CAD	PART NUMBER	59625K79		
http://www.mcmaster.com © 2021 McMaster-Carr Supply Company		Plastic Five Arm Knob		
Information in this drawing is provided for reference only.				